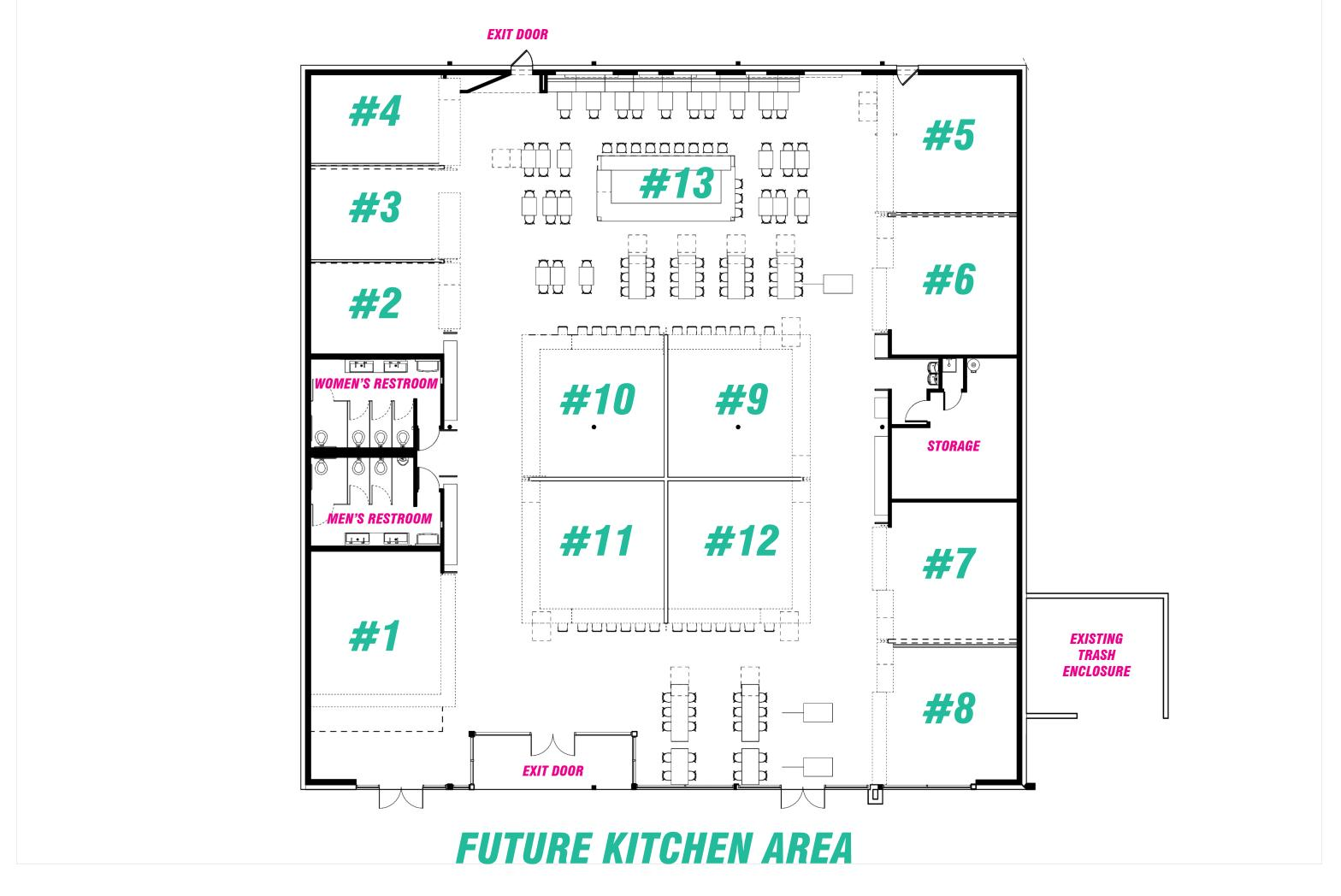


COMING SOON!!!

2887 SENTER ROAD, SAN JOSE





LAYOUT DIAGRAM









SIGNAGE DENSITY/VARIETY







INTERIOR REFERENCES - SCIENCE FICTION










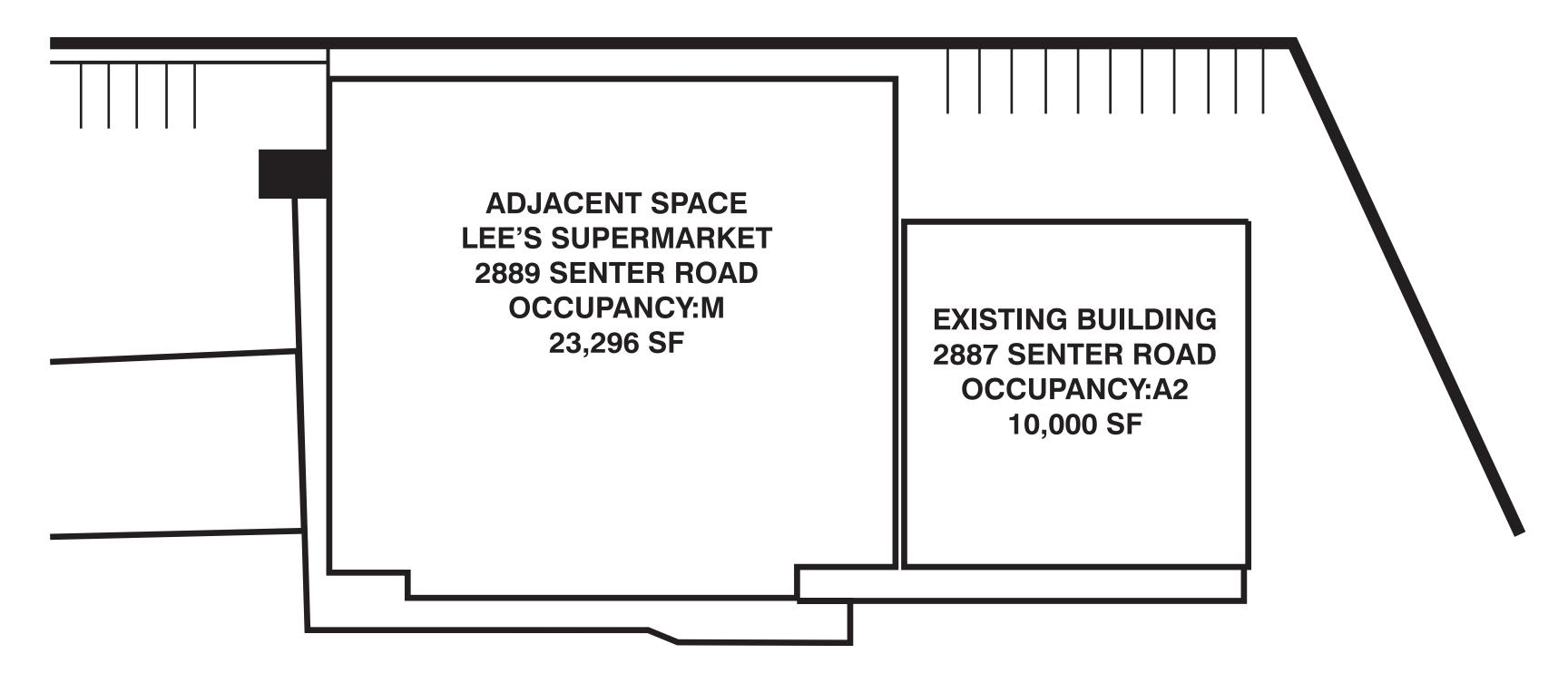


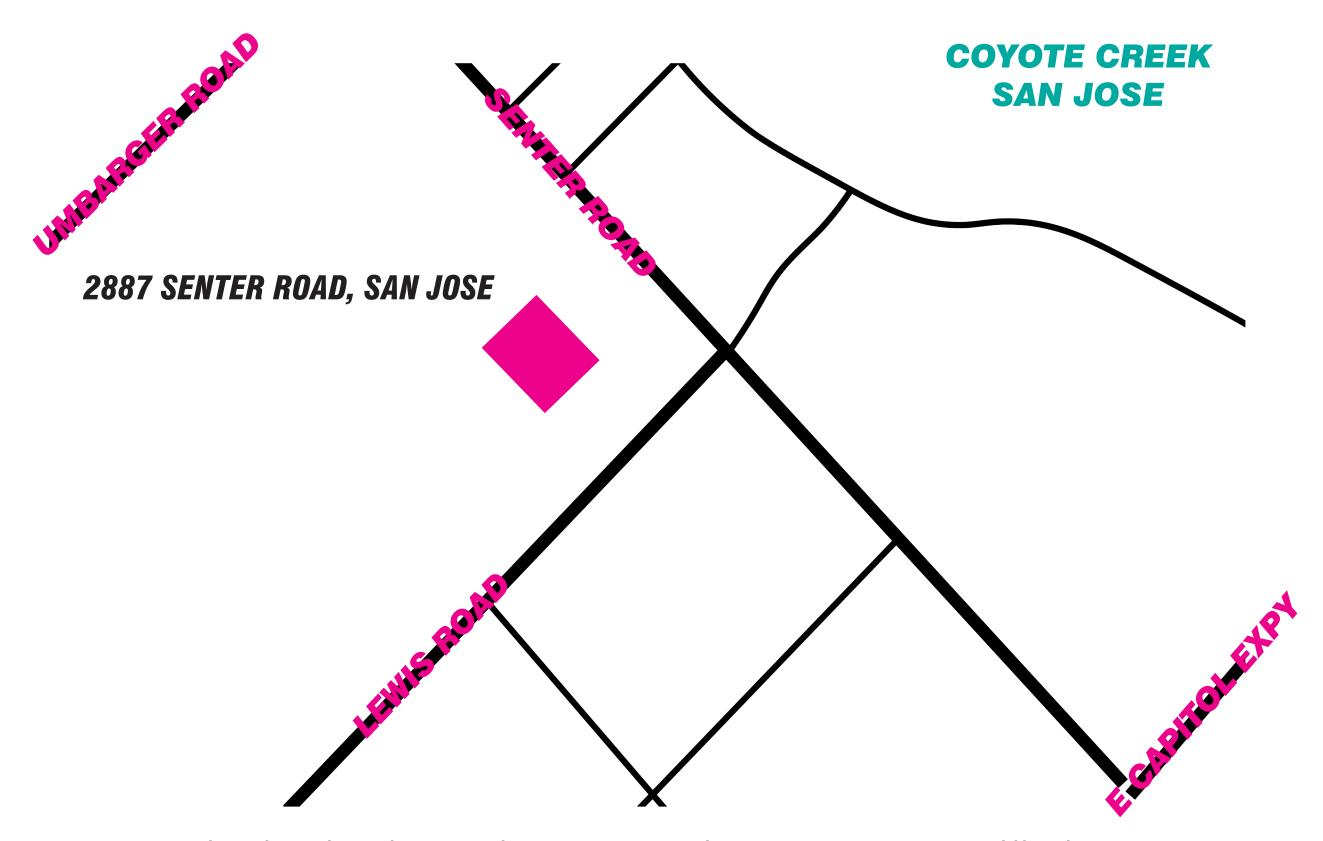


- East San Jose is home to many different cultures. Senter Food Court's goal is to establish a trendy, tasty,,and diverse range of foods all under one roof.
- This **state-of-the-art** food court will modernize how many locals perceive restaurants. With over 13 different kiosks, Senter Food Court will be the first of its kind in East San Jose.
- The owner of the project has always envisioned making this shopping center a central hub for this part of San Jose. With the addition of Lee's Supermarket and the opening of Senter Food Court he has transformed the center completely.

| SENTER FOOD "NIGHT" MARKET | | |
|--|-------------------------------------|--|
| Available SF: 230 to 10,000 SF | Building Size: 10,000 SF | |
| Asking Price: Approx. \$4,800 to \$5,800 | Co-Anchor Tenant: Lee's Supermarket | |

OVERVIEW







| 2023 SUMMARY | 1-MILE | 3-MILE | 5-MILE |
|-------------------------------|---------------|-----------|------------------|
| POPULATION | <i>30,920</i> | 248,952 | <i>658,790</i> |
| HOUSEHOLDS | <i>8,502</i> | 73,130 | 208,183 |
| AVERAGE HOUSEHOLD SIZE | <i>3.62</i> | 3.37 | 3.11 |
| OWNER OCCUPIED HOUSING UNITS | <i>5,412</i> | 41,443 | 112,423 |
| RENTER OCCUPIED HOUSING UNITS | 3,090 | 31,687 | <i>95,760</i> |
| MEDIAN AGE | <i>35.3</i> | 35.3 | <i>36.1</i> |
| MEDIAN HOUSEHOLD INCOME | \$84,207 | \$106,817 | \$116,665 |
| AVERAGE HOUSEHOLD INCOME | \$122,480 | \$149,400 | <i>\$164,048</i> |

DEMOGRAPHICS



DAVID TAXIN

Partner +1 408 966 5919 dtaxin@moinc.net Lic. 00983163

BOBBY FACCHINO

Associate +1 408 318 0623 bobby@moinc.net Lic. 02178873

MEACHAM/OPPENHEIMER, INC.

8 N San Pedro St #300 San Jose, CA 95110 www.moinc.net

